

# EPT12-EZ

### Electric Pallet Truck 1.2t

- slightly difference on cost, completely different experience, from hand pallet truck to EZ truck!
- Standard Lithium Ion battery, life time maintenance free.
- CAN-BUS system simplify operation/maintenance level.

**EP EQUIPMENT CO.,LTD** 

www.ep-ep.com

## **■** FEATURE

■ Light service weight, decent capacity, suitable for anywhere a hand pallet truck could be used:

120kg Ultra-light service weight, 1200kg high rated capacity, come and go freely in small working space with 1390mm turning radius.

#### ■ CAN-BUS system:

CAN-BUS system simplifies operation/maintenance level, improves system reliability.

#### ■ Patented integrated design:

Innovative designed sealed hydraulic unit, low noise, easy maintenance.

#### Patented non-contact limit switch design:

New patented non-contact limit switch design, improves the reliability.

#### ■ Easy maintenance:

- Maintenance free truck design for end users to trouble shooting and replace failure part by simple instruction, free labor cost.
- SMART panel reflect operation and trouble shooting status.

#### ■ Battery:

- 3.7kg battery replacement, optional standby battery extend run time.
- Only 2kg battery weight support sufficient run time.

#### ■ Patented handle design:

New design of integral handle head, easy to access all control buttons.

#### ■ Patented frame design:


New frame design, light service weight, high strength.

#### Patented key switch design:

New patented key switch design,integrated with u-disk function.

#### ■ Safety:

Convenient emergency stop switch, strong driving wheel cover, solid battery clip, ensure safety and reliability.





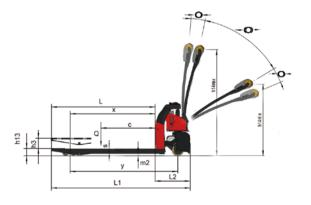


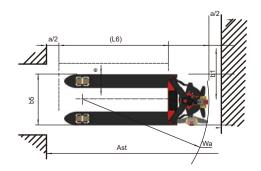


## Electric Pallet Truck 1.2t EPT12-EZ

Charact	teristics				
1.1	Manufacturer			EP	
1.2	Model designation			EPT12-EZ	
1.3	Power unit			Battery	Battery
1.4	Operator type			Pedestrian	Pedestrian
1.5	Load capacity	Q	kg	1200	1200
1.6	Load centre	С	mm	600	600
1.8	Axle centre to fork face	х	mm	950(880)	950(880)
1.9	Wheelbase	у	mm	1190(1120)	1190(1120)
Weights	;				
2.1	Service weight (include battery)		kg	116	130
2.2	Axle loading with load, driving side/loading side		kg	406/910	420/910
2.3	Axle loading without load, driving side/loading side		kg	96/20	110/20
wheels/	tyres			•	•
3.1	Tyre type driving wheels/loading wheels			PU/PU	PU/PU
3.2	Tyre size, driving wheels (diameter×width)		mm	Ф130х55	Ф210х70
3.3	Tyre size, loading wheels (diameter×width)		mm	Ф80х60( Ф74х88)	Ф80х60( Ф74х88)
3.5	Wheels, number driving/loading (x=drive wheels)		mm	1x+2/4(1x+2/2)	1x+2/4(1x+2/2)
Dimens	ions				
4.4	Lift height	h <sub>3</sub>	mm	115	115
4.9	Height of tiller arm in driving position, min./max.	h <sub>14</sub>	mm	750/1190	750/1190
4.15	fork height, lowered	h <sub>13</sub>	mm	80	80
4.19	Overall length	I <sub>1</sub>	mm	1540	1540
4.20	Length to fork face	l <sub>2</sub>	mm	390	390
4.21	Overall width	b <sub>1</sub>	mm	560(685)	560(685)
4.22	Fork dimensions	sxexl	mm	53x150x1150	53x150x1150
4.25	Distance between fork-arms	b <sub>5</sub>	mm	560(685)	560(685)
4.32	Ground clearance, center of wheelbase	m <sub>2</sub>	mm	27	27
4.33	Aisle width for pallets 1000 × 1200 crossways	Ast	mm	1640	1640
4.34	Aisle width for pallets 800 × 1200 lengthways	Ast	mm	1840	1840
4.35	Turning radius	Wa	mm	1390	1390
Perform	<u> </u>				
5.1	Travel speed, with/ without load		km/h	3.8/4	3.8/4
5.2	Lifting speed, with/ without load		m/s	0.02/0.025	0.02/0.025
			s	5.57/4.6	5.57/4.6
5.3	Lowering speed, with/ without load		m/s	0.06/0.03	0.06/0.03
			s	2/3.8	2/3.8
5.8	Max. gradeability, with/ without load		%	2/8	4/10
5.10	service brake			electric	electric
Driv e					
6.1	Drive motor rating 60 min		kW	0.45	0.65
6.2	Lift motor rating at 15%		kW	0.5	0.5
6.3	Battery Type			Liion	Li-ion
6.4	Battery voltage/rated capacity(5h)		V/Ah	24/20	24/20
6.5	Battery weight		kg	3.7	3.7
6.6	power consumption according to VDI cycle		KWh/h	0.16	0.25
others					
8.1	Type of drive control			DC	DC
8.4	Noise at the driver's ear			<74	<74
	Application	I		INDOOR	GENERAL

- 1.The parameters in the table are of the standard model. For more information, please contact us. 2.The parameters are subject to change without notice.





# Electric Pallet Truck 1.2t EPT12-EZ

